Sustainable Competitiveness for Tennessee's Counties: A collaboration between TACIR and TSU

Meg Streams, Ph.D.

Associate Professor, TSU Department of Public Administration

Soumen Ghosh, Ph.D.

Professor, TSU Department of Economics & Finance

June 11, 2015
TACIR Commission Meeting



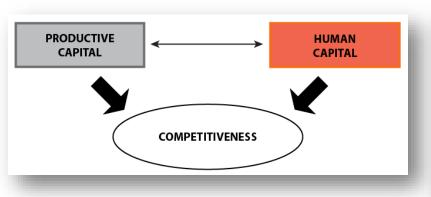


What is sustainable competitiveness?

Emphasizes "development that satisfies the [economic, social, and environmental] needs of the present without compromising the ability of future generations to meet their needs"

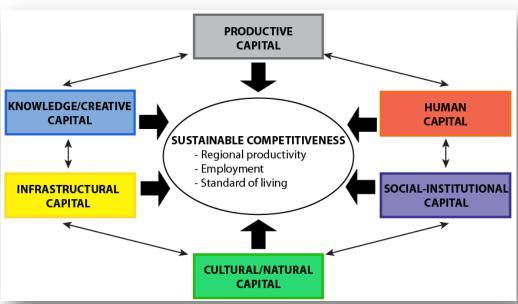
From Blanke, J., Crotti, R., Hanouz, M. D., Fidanza, B., & Geiger, T. (2011). The long-term view: developing a framework for assessing sustainable competitiveness. *The Global Competitiveness Report 2011-2012*. World Economic Forum.

Traditional vs. newer theories of local "competitiveness"



Traditional advice for localities:

Narrow focus on location advantages, tax base and job creation



Newer advice for localities: Broaden focus to include quality-of-life measures; equity; long-run outcomes; "sustainable competitiveness"

Our question: what about policymakers' vision?

- What do local TN officials consider to be the "signs of success" for a city or county? How do these signs align with traditional vs. new theories of local competitiveness?
- How do officials' judgments of strengths and weaknesses in community assets relate to...
 - ...reported local performance?
 - ...attitudes towards cooperation with other jurisdictions?

Methods

Two focus groups

 Including 12 elected officials representing 7.2% of TN population

Online survey

266 TN local officials responded

City managers
City, metro and county executives
City, metro and county legislators

(more details in overview in docket book)



Signs of Success

Top 3 Strengths

Top 3 Challenges

Cooperation Stories and Sparks

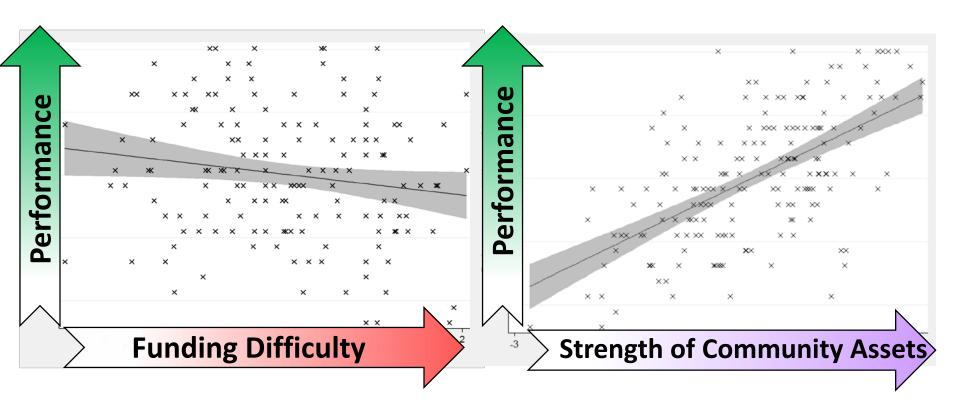
Key survey measures - overview

- Ranking of **SIGNS OF SUCCESS** in general
- Judgment of own jurisdiction's **PERFORMANCE** over last 3 years
- Difficulty of adequately **FUNDING** public services
- Assessment of **COMMUNITY ASSETS:** strengths/challenges
- Openness to **COOPERATION** with another local jurisdiction

"Signs of success" for localities

		Ranked as meaningful		Own locality's performance (last 3 years; judgment)		
RANK SIGN		N	% who ranked as most meaningful sign % who ranked among top 3 most meaningful signs	Lost ground	Stayed same	Made progress
#1 Ability to recruit/retain businesses	Trad'l	216	28% 	20%	38%	42%
#2 Strong families	New	245	19% 44%	8%	60%	31%
#3 Low crime rate	New	212	12% 	9%	49%	42%
#4 Diversified local employment options		193	10% 1 33%	14%	56%	30%
#5 Residents' prosperity		222	9% 36%	13%	60%	27%
#6 Low unemployment		196	7% 31%	18%	47%	35%
#7 Ability to retain (#7) and attract (#8) young educated people	_	201	6% 27%	29%	51%	20%
	206	4% 25%	29%	51%	20%	
#9 Viable, attractive downtown area(s)		215	4% 20%	24%	52%	24%
#10 Gen'l growth in pop'n	Trad'l	211	4% 16%	9%	45%	46%

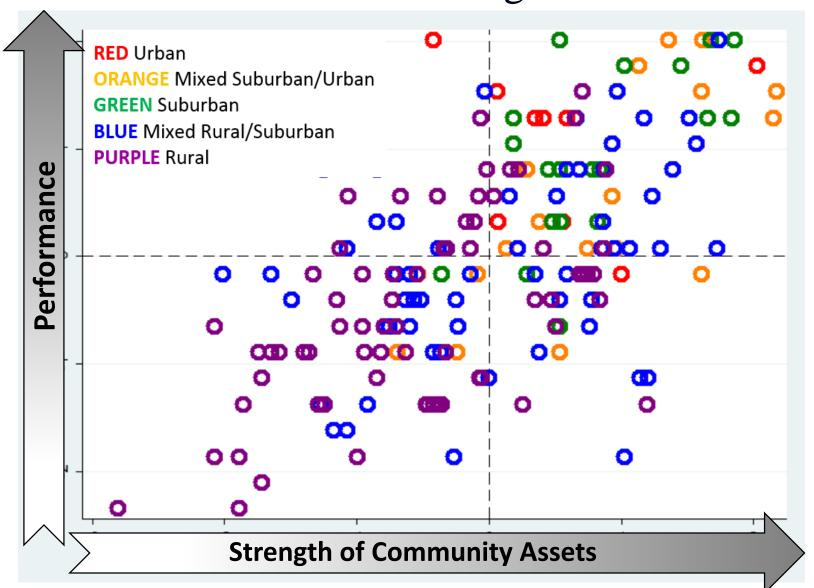
Jurisdiction performance



Only a weak relationship

A strong positive relationship

Performance vs. community asset strength: Rural challenges



Grant scenario: What makes cooperation more likely?

Compete		38%	
Cooperate		62%	

Stronger community assets associated with more cooperation – even considering funding difficulty

	What would be most significant for the success of the collaboration?	%	ranking most significant
#1	Elected officials have good relationship		30%
#2	Elected officials are innovative		22%
#3	Gov'ts had past positive collaboration		20%
#4	Professional staff have good rel'nship		15%
#5	Business leaders support the project		12%

Conclusions

- Is it just about the \$\$\$? No. Even controlling for funding difficulty, rural/urban, etc.: Greater community asset strength is associated with higher reported performance on signs of success
- Location can't be changed...
 but we can build community assets like public institutions and relationships, social capital and attitudes, and cultural features
- Openness to cooperation between jurisdictions comes from a place of community asset strength, not weakness

So...what can we work on?

Public assets

Harmony - between own and other local gov'ts

Harmony - within own local gov't

Harmony - betw. own local gov't and local business

Efficiency of the local gov't structure

Strength of local gov't leadership

Social assets

Attitude of residents towards change
Attitude of residents about necessity for public services
Desire educ. young ppl. to stay local

Cultural assets

Avail. special events for rec./tourism

Avail. historical monuments/sites/neighborhoods

Distinct identity for marketing

Residents' entrepreneurial ability

Avail. public activities for children/youth

Thank you!

We gratefully acknowledge funding support from the Tennessee Advisory Commission on Intergovernmental Relations as well as Tennessee State University

Logistical assistance from the Tennessee Development District Association, Tennessee County Services Association, Tennessee Municipal League, MTAS, and CTAS

Graduate students Vania Patartchanova (MBA) and Julie Roberts (Doctoral student, public administration)



