# The Art of Growing



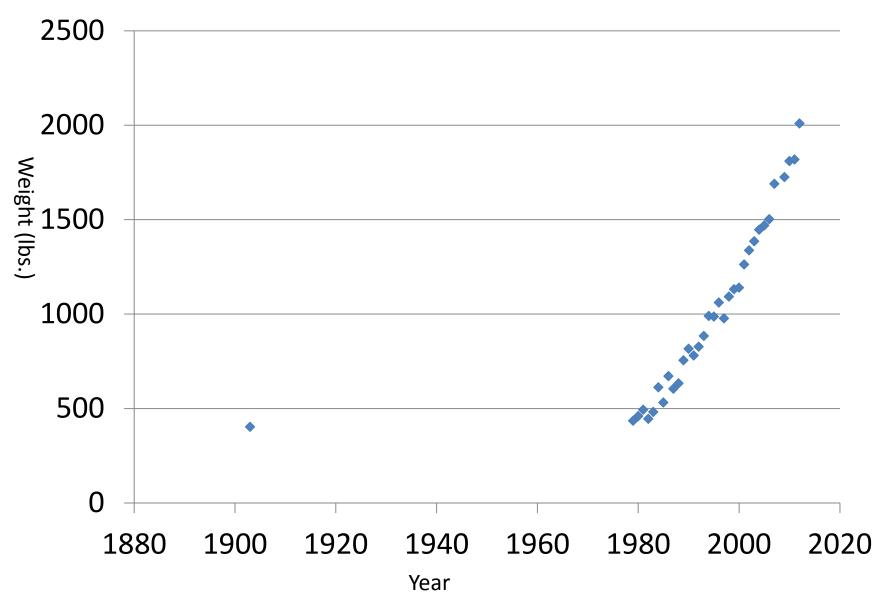
Adam Blalock TSU Nursery Extension Otis L. Floyd Nursery Research Center McMinnville, TN



# Some Giant Pumpkin History

- 1903 World record set at 403lbs.
- Howard Dill The Godfather of pumpkins
  - 1978 made a chance cross of the 'Goodrich Giant' and 'Genuine Mammoth'
  - 1979 broke the 76 year old world record using seeds from that cross!
- 2012 the world record now stands at 2,009 pounds!!!

### **Largest Pumpkins Grown Per Year**



The 3 most common questions a giant pumpkin grower will hear.

- 1. How many pumpkin pies will that make?
- 2. Did you feed it milk?
- 3. How did you grow it?

# How do you Grow a Giant Pumpkin?

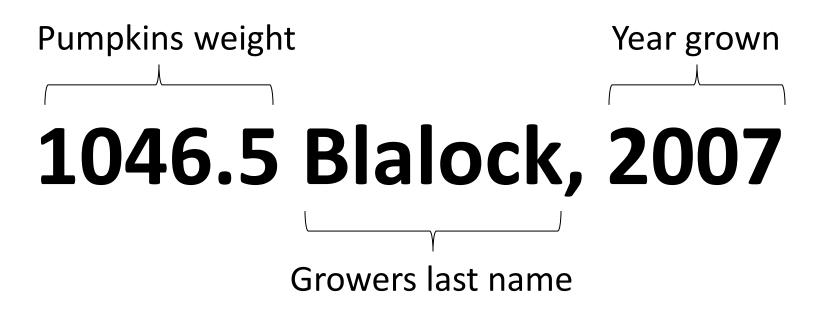
- 1. Get the best seeds you can
- 2. Get your soil into the best condition you can
- 3. Use the best cultural practices you can

# 1. Get the Best Seeds You Can

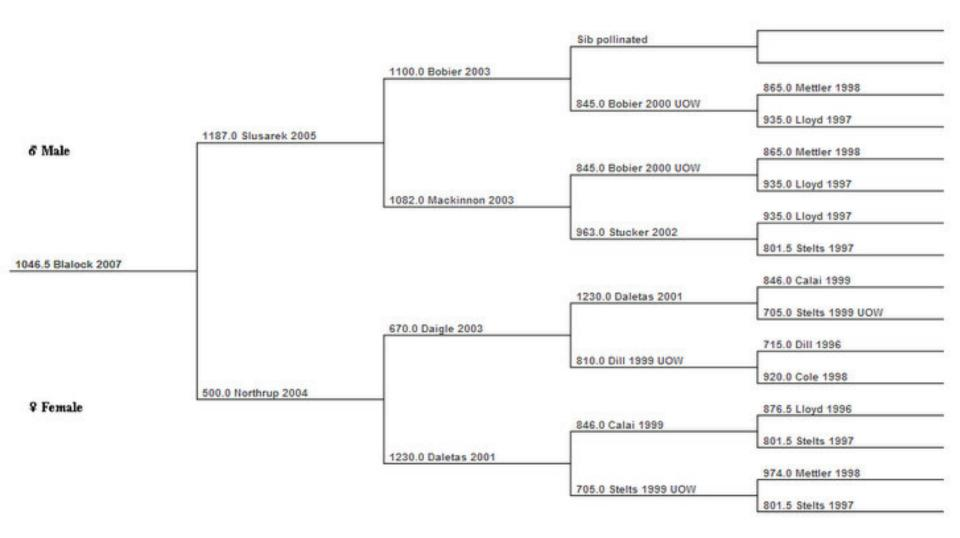








# Each Seed Will Have a Family Tree



# Seeds

### New Seeds

- Seeds with no known progeny
- High risk but...
- Potential for high reward

### Proven Seeds

- Seeds at least 2 years old
- Seeds with known progeny
- Hard to get



# 2. Get your soil into the best condition you can

- Soil is critical!
- Well drained and high in organic matter
- Old manure, leaves, and compost added annually
  5+ cu. yd. per 1,000 sq. ft.!
- pH between 6.5 and 6.8
- Calcium and Magnesium must not be lacking
- Limit competition from neighboring trees or plants

# My Soil Amendments Before the Plants go in

- 16-16-16 or 10-20-20
- Gypsum Calcium Sulfate
- Calcium Nitrate
- Ironite<sup>®</sup> trace minerals
- Kelp meal seaweed







# Germinating the Seeds

- 85 degrees consistent
- Use high quality <u>sterile</u> seed starting mix
- Media should be moist, not wet
- Planted pointy end down about ½ to ¾ inch
- Filing on the rounded side of the seed can help with shedding the seed coat once germinated
- Don't forget to label and record.



# 3. Cultural Practices

- Avoid soil compaction at all costs
- Maintain a WEED FREE garden
- Train the vines correctly Christmas tree pattern
- Bury vines they will root at each leaf axil
- Maximize drainage under fruit Sand
- Erect a shade structure over the fruit
- Place white towels over fruit, soak with calcium
- Mist when temperatures are above 90 deg.
- Fertigate 2x per week
  - Once with an organic fish and/or seaweed fertilizer
  - Once with a balanced waters soluble fertilizer like 15-30-15, 20-20-20











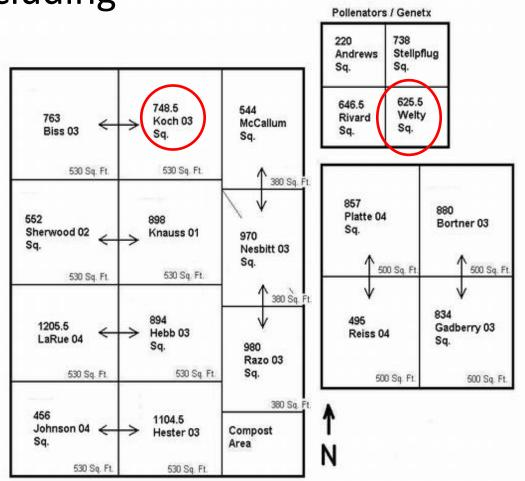
# The Story of my Northwest Record Squash in 2007

- Story ends in 2007
- Began in 2005



# 2005

- Grew 20 plants including
  - The 748.5 Koch
  - The 625.5 Welty



### July 09, 2005

### 625.5 Welty – small but % heavy fruit



# 748.5 Koch – big but% light squash

# 625.5 Welty July 17, 2005

15-05

5

625.5

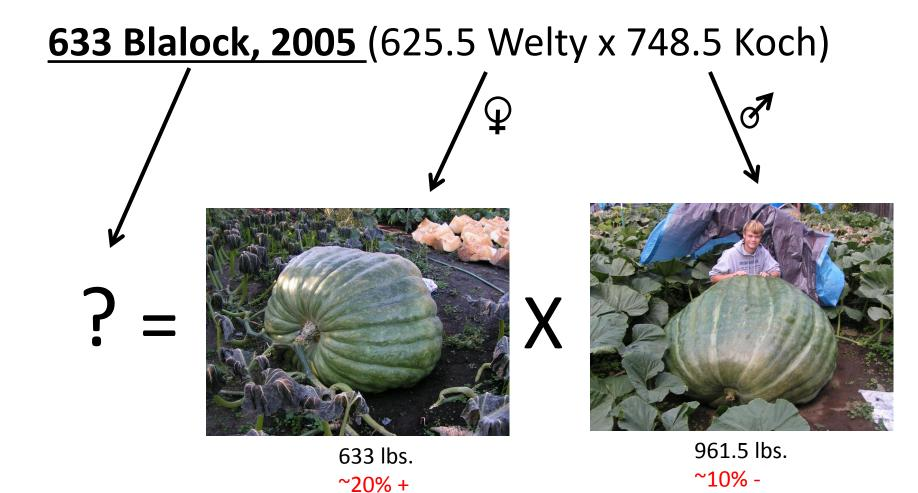
## 625.5 Welty September 25, 2005

### 633 pounds

## 748.5 Koch September 17, 2005

### 961 pounds

# The 633 Blalock, 2005



# The 2007 Season

### May 05, 2007

### May 21, 2007

### June 04, 2007

S.

### June 29, 2007

# July 07, 2007



7/1 633 × 218 6L

# July 18, 2007

July 30, 2007 Est. 140 lbs.

# August 26, 2007

dink.

#### September 8, 2007 Est. 970 lbs. (Still growing over 10lb./day!)

#### September 29, 2007 Est. 1,121 lbs.

#### October 7, 2007 Loading the Monster

## October 07, 2007

The ropes are stretched taught from the extreme weight!

## October 8, 2007

(K)

42

To be weighed...



11295

Vegetable Growers





# The End



Adam Blalock **TSU Nursery Extension Specialist Otis L. Floyd Nursery Research Center** 472 Cadillac Lane McMinnville, TN 37110 ablaloc1@tnstate.edu (931) 815-5169 TSU Nursery Research Center









## August 7, 2007 Casualties!