## **State of Academic Affairs** Tennessee State University January 11, 2010

## Welcome Back

- Happy New Year 2010
- Academic Affairs
  - Dr. Kathleen McEnerney
  - Dr. Patricia Crook
  - Dr. Ken Looney
  - Dr. Evelyn Nettles
  - Ms. Layla Bonner
  - Ms. Mary Gamble
  - Ms. Chris Word

## **Academic Affairs**

- Colleges and Schools
  - College of Arts and Sciences Int. Dean Gloria Johnson
  - College of Business Dean Tilden Curry
  - College of Education Dean Peter Millet
  - College of Engineering, Technology and Computer Sciences Dean S. Keith Hargrove
  - College of Health Sciences Int. Dean Rosemary Theriot
  - College of Public Service and Urban Affairs Int. Dean Bruce Rogers
  - School of Agriculture and Consumer Sciences Dean Chandra Reddy
  - School of Nursing Dean Kathy Martin
  - School of Graduate Studies and Research Int. Dean Alex Sekwat

## **Academic Affairs**

- Library and Media Centers Dr. Yildez Binkley
- Center for Service Learning and Civic Engagement Dr. D. Sue Fuller
- Faculty Support Center Dr. G. Pamela Burch-Sims
- Testing Dr. Yancey Padget
- SACS Accreditation Dr. Timothy Quain
- Banner Services and University Protocol Officer Dr. John Cade
- Massie Chair of Excellence Dr. Lonnie Sharpe
- Registrar Ms. Vickie Holmes

## Academic Affairs, cont.

- Honors Program Dr. Sandra Holt
- Academic Enrichment, Advisement, and Orientation Dr. Monetha Reaves
- Title III Dr. Rosemary Jeffries
- Effectiveness, Quality, and Assessment Dr. G. Pamela Burch-Sims
- USAF ROTC Lt. Col. Karon Uzell-Baggott
- Center for Extended Education and Public Service (Avon Williams Campus) – Dr. Evelyn Nettles
  - RODP and On-line
  - Non-Credit

## **TSU Business School**



## Congratulations

- Dr. Roy Bullock APLU Excellence in Extension award (1890 region) for objective to provide cost-effective and environmentally friendly production and management technologies to small and limited resource farmers
- Common Reader READ The Parable of the Sower
- Race to the Top
- Accreditation
  - Physical Therapy; Cardiorespiratory Care Sciences; Engineering
- SACS report completed
- Forensics Team won 135 awards in Fall 09
- Honorary Doctorate: Coach Ed Temple
- Susan G. Komen Race for the Cure

## **Research Grants**

- Incentive Award
  - Total awards distributed 07/08 \$144,000
  - Total awards distributed 08/09 **\$180,666**
  - 119 individual awards
  - From \$50 to \$8,385
- Research Awards
  - 7.5% (\$3.1M) of \$40M in student stipends
  - 70% (\$28M) of \$40M in release time

## Service Day August 2009

More than 500 students, faculty, staff and alumni volunteers provided service to 44 community organizations --- including schools, pre-schools, parks, child care centers, faith-based organizations, community centers, local neighborhoods, and an urban garden.



## Service Learning Courses 2007-2009

Unit	Courses	Students
Agriculture and Consumer Sciences	6	88
Arts and Sciences	36	615
Business	4	117
Education	50	610
Engineering, Technology, Computer Sciences	5	57
Health Sciences	13	206
Nursing	5	33
Public Service and Urban Affairs	7	30
Honors	1	14
TOTAL	127	1770



## **Early Intervention Policy**

- New retention and probation standards
- Developed by the Senate and approved by TBR in Spring o8
- Students' academic standing printed on academic transcripts and grade reports each semester
- Four academic standing categories
  - Good standing
  - Probation
  - Suspension
  - Readmitted on Probation/Suspension appeal

## **Early Intervention Policy**

## **Retention Requirement**

Current Requirements	Proposed New Minimum GPA Requirements Effective Fall 2010
0-14 hours attempted- No Minimum GPA	0-15 hours attempted-Not less than 1.5 cumulative GPA
15-30 hours Attempted- Not less than a 1.4 cumulative GPA	16-30 hours attempted -Not less than 1.7 cumulative GPA
30-50 quality hours attempted- Not less than a 1.7 cumulative GPA	31-45 hours attempted-Not less than 1.8 cumulative GPA
51-67 quality hours attempted-not less than a 1.9 cumulative GPA	46-59 hours attempted- Not less than a 1.9 cumulative GPA
ABOVE 67 quality hours attempted- not less than a 2.0 cumulative average: and satisfactory completion of all developmental or remedial courses	<b>60 and above</b> hours attempted -Not less than 2.0 cumulative GPA

## Early Intervention Policy Transfer Requirement

Current Transfer Requirements	<b>Proposed Required GPA Effective Fall 2010</b>
0-14 No minimum GPA	0-15 hours attempted-Not less than 1.5 cumulative GPA
15-29 Not less than a 1.4 GPA	16-30 hours attempted -Not less than 1.7 cumulative GPA
30-50 Not less than 1.7 GPA	31-45 hours attempted-Not less than 1.8 cumulative GPA
51-67 Not less than a 1.9 GPA	46-59 hours attempted- Not less than a 1.9 cumulative GPA
ABOVE 67 quality hours attempted- not less than a 2.0 cumulative average: and satisfactory completion of all developmental or remedial courses	60 and above - Not less than a 2.0 cumulative GPA

## Communication

- MyTSU
  - Groups icon (upper right side)
  - Faculty communication
  - Files
    - Data portraits
    - Enrollment trend data
    - SACS Preliminary Report
    - VPAA uploads
      - Documents sent to deans and directors
      - General announcements

## Chemistry 1950



## Assessment

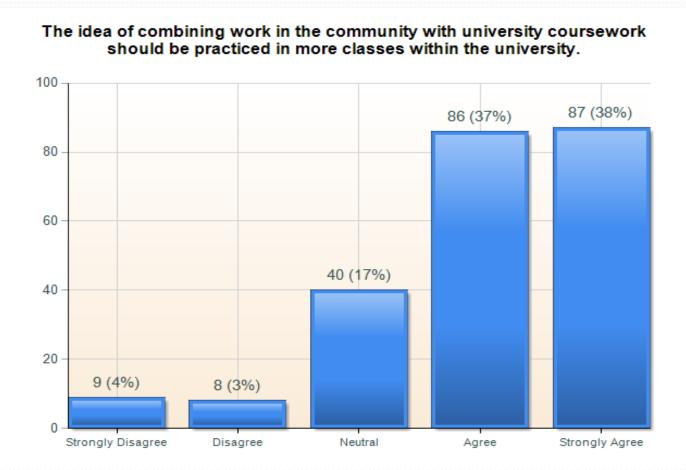
## Assessment at TSU

- Retrospective study, i.e. "audit"
  - Identify several assessment practices from last year
  - Deans will guide departments
  - Directors will guide units
- Assessment Policy
  - Found on myTSU
  - New assessment plan
- SACS requirement
- TF on Retention looking at the "1338"

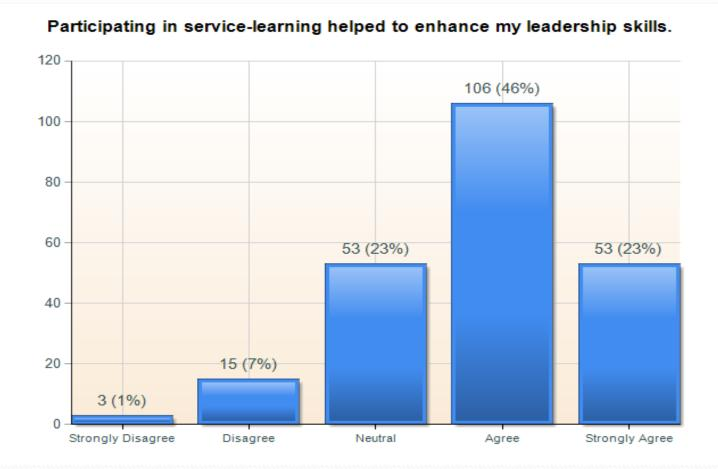
## **Assessment Council**

- Purpose is to provide leadership and oversight for the TSU Assessment Plan
- Membership
  - Director, EQA
  - Special Assistant to the President for Planning
  - Accreditation Liaison Officer
  - One representative from each Division
  - One faculty member elected from each college/school by January 14

### SL Student Assessment on Value of Community Work



## SL Student Self-Assessment of Leadership Skills



# Academic Program Review and Accreditation

- All accreditable programs at TSU are accredited at this time.
- All non-accreditable programs are scheduled to participate in TBR'S academic audit or program review in 5 year cycle.
- CSWE visit February 1-3, 2010
- NCATE visit February 7-9, 2010
- SACS visit March 23-25, 2010

## Accreditation

#### 2008-2009 Complete

- College of Business- AACSB extended accreditation for 6 years
- PhD Psychology- APA awarded accreditation
- BS Family and Consumer Science Commission on Accreditation for Dietetics Education granted accreditation
- Dental Hygiene-AAS and BS- CODA status changed to approval without reporting requirements
- Cardiorespiratory Care Sciences

#### 2009-2010 Scheduled

- College of Engineering ABETCollege of Education NCATE
- TSU SACS
- Physical Therapy CAPTE
- Social Work CSWE

## **Program Review- Graduate**

<ul> <li>MS Biology</li> </ul>	2006
<ul> <li>MS Chemistry</li> </ul>	2008
<ul> <li>MA English</li> </ul>	2008
<ul> <li>MA Math</li> </ul>	2008
• PhD Pub. Admin	2008
<ul> <li>MS Ag Sciences</li> </ul>	2009
<ul> <li>MS Biology</li> </ul>	2009
<ul> <li>MS Comp/ Info</li> </ul>	2009

PhD Comp/ Info 2009

- PhD Biol. Sciences 2010
- MS Engineering 2010
- MS Psychology 2010

## Academic Audit- Undergraduate

•	Biology	2006
•	Sociology	2006
•	Mathematics	2007
•	Physics	2007
•	Pol. Science	2007
•	Foreign Language	2008

- English 2008
- Speech Pathology 2008
- Psychology 2008

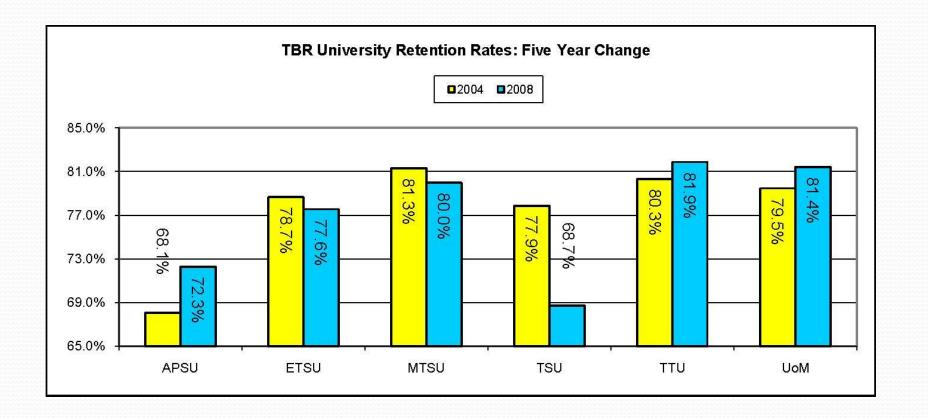
<ul> <li>Agricultural Sciences</li> <li>Africana Studies</li> <li>Health Sciences</li> </ul>	2009 2009 2009
<ul> <li>Arts &amp; Sciences</li> <li>Spch Comm/Theatre</li> <li>Criminal Justice</li> </ul>	2010 2010 2010

# Academic Affairs Data

## **First-Year Student Retention**

<u>Year</u>	TSU	TBR
2007-2008	68.74	81.0
2006-2007	76.80	82.4
2005-2006	75.78	81.98
2004-2005	77.0	81.70
2003-2004	77.0	80.80


## Retention



## **Six-Year Graduation Rates**

<u>Year</u>	TSU	TBR
2007-2008	38.59	45.40
2006-2007	41.99	43.34
2005-2006	42.03	43.84
2004-2005	45.39	43.36
2003-2004	46.43	42.82

## First College Graduating Class 1924



## Low Producing Programs

- 18 in 2008
- 26 in 2009
- 2 removed from list
  - MS Agricultural Sciences
  - BS Dental Hygiene
- 10 added to list
- Note: graduation rate will be marker of success in Higher Education Reform

## Low Producing Programs 05-09

- B.A. in Foreign Languages
- B.A. in History
- B.S. in Africana Studies
- B.S. in Early Childhood Education
- B.S. in Civil Engineering
- B.S. in Physics
- B.S. in Art
- B.S. in Music
- B.S. Mechanical Engineering \*
- B.S. in Mathematics \*
- B.S. in HealthCare Admin. & Planning \*
- B.S. in Speech Pathology & Audiology
- B.S. in Medical Technology

\*new on list in 2009


## Low-Producing Programs 05-09

- M.A. in English \*
- M.C.J. in Criminal Justice Administration (w/ MTSU) \*
- M.S. in Mathematical Sciences
- M.S. in Computer & Info. Systems Engineering \*
- M.S. in Music Education
- M.S. in Chemistry
- Ed.S. in School Psychology
- Ph.D. in Biological Sciences
- Ph.D. in Public Administration
- Ph.D. in Computer & Information Systems Engineering \*
- Graduate Certificate in Applied Geospatial Information Systems \*
- Graduate Certificate in Healthcare Administration & Planning \*
- Graduate Certificate in Non-Profit Management \*
- \* new on list in 2009

## Low Producing Programs Nov 09

	Programs	Low Pro Programs	% Low Producing	% Productive
APSU	55	4	7	93
ETSU	106	13	12	88
MTSU	105	9	9	91
TSU	70	23 (+3 cert)	33	67
TTU	64	8	13	87
UMem	134	14	10	90
All TBR Univ	534	68	13	87
UTC	66	14	21	79
UTK	215	29	13	87
UTM	40	8	20	80
UTMem	30	11	37	63
UT ALL	351	62	18	82
Total	885	130	15	85

## Tennessee A&I Normal Graduating Class of 1914



## **Academic Prioritization Task Force**

- Task Force is working on the criteria for program prioritization and will seek input from faculty through Deans and Chairs
- Dickeson: Prioritizing Academic Programs and Services
- Open/transparent process
- Documents available on myTSU (tab next to Main)
- Criteria based on academic program's relationship to university mission and strategic goals
- 4 categories

#### Categories for Academic Prioritization Related to Mission and Strategic Goals

- Productive, essential and central; programs to be retained and enhanced
- Potentially productive and consistent with; programs that may be duplicative or would benefit from reorganization or consolidation
- Marginally productive or only tenuously related; programs that might be retained but on a reduced basis
- Not productive or essential; programs that should be eliminated so that resources might be allocated to more promising and productive programs

## **Budget Management**

## **October 2009 Revised Budget**

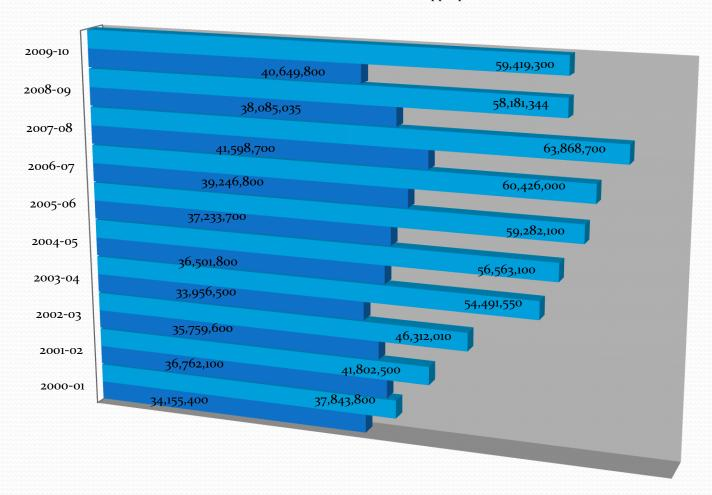
#### • Revenue

- Tuition # students x tuition
- State Appropriation
- Other (e.g. grants, gifts, athletics)
- Expenditure
  - Personnel approx 72%
  - Operating approx 25%
  - Other (e.g. travel, equipment) approx 3%



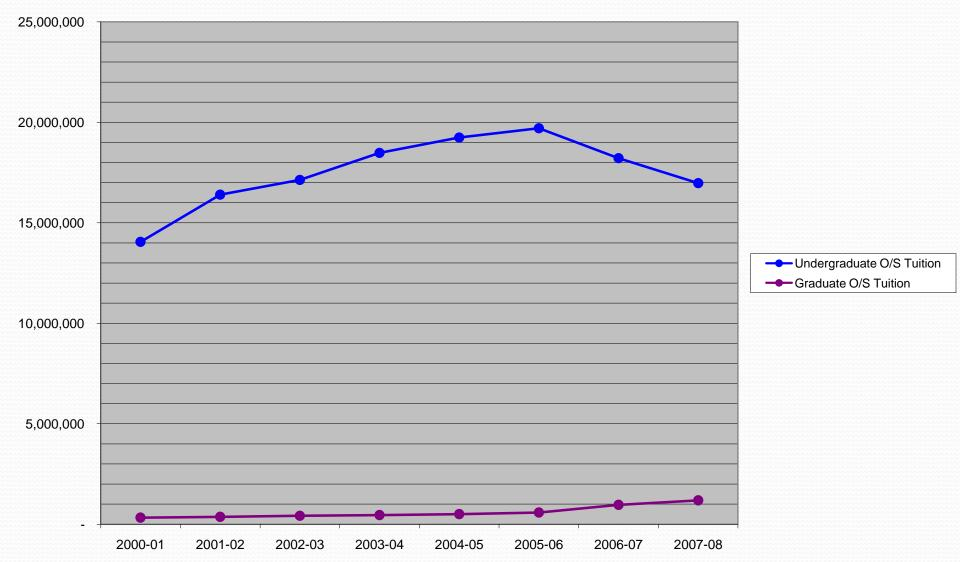
#### TENNESSEE STATE UNIVERSITY State Appropriations vs. Student Fee Revenue Fiscal Years 2001 Through 2010

Student Fee Revenue
State Appropriation

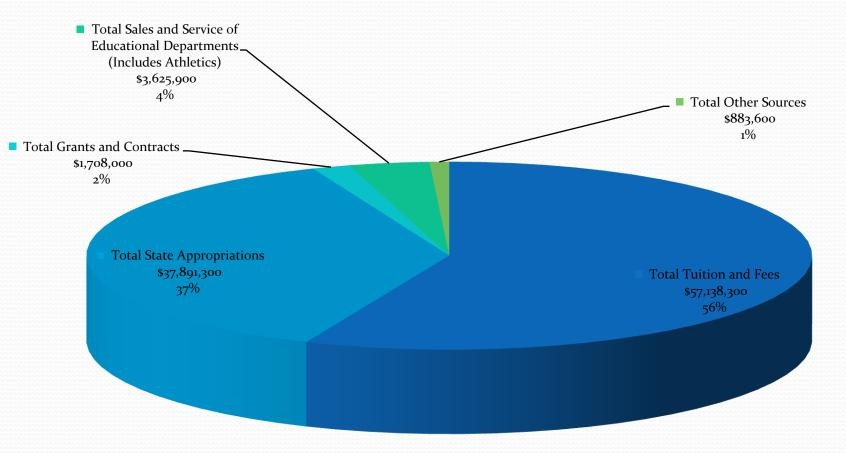


#### TENNESSEE STATE UNIVERSITY

#### **Out-of-State Tuition Revenue 2001 - 2008**



TENNESSEE STATE UNIVERSITY October Budget - Fiscal Year 2008-09 Sources of Revenue



## **Summer School**

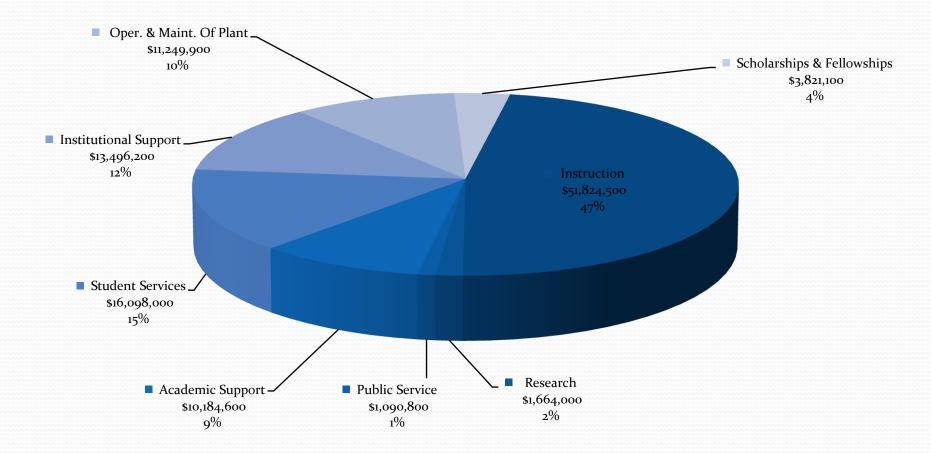
• 2006/2007

Ileadeeurt	
<ul> <li>Headcount</li> </ul>	2790
• FTE	1296
Revenue	\$1.922M
2007/2008	
<ul> <li>Headcount</li> </ul>	2901
• FTE	1335
Revenue	\$2.078M
2008/2009	
<ul> <li>Headcount</li> </ul>	2687
• FTE	1191
• Revenue	\$2.052M

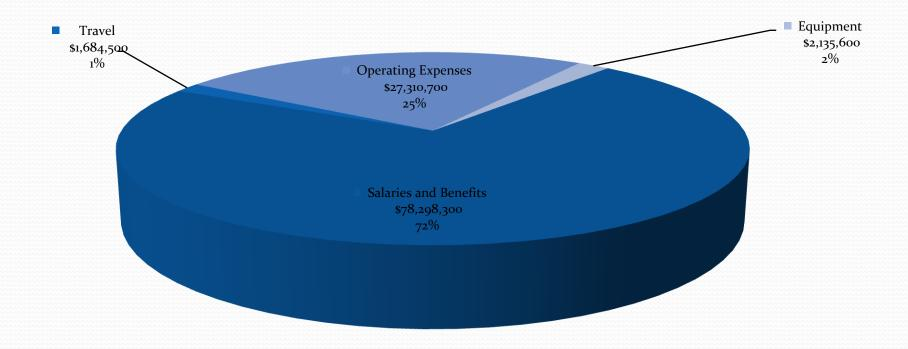
#### **ROCC Net Revenue Summary**

FY2003 FY2004 FY2005 FY2006 FY2007 FY2008 \$337,962 \$694,424 \$686,900 \$864,214 \$1,181,906 \$1,317,031 Expenditure

TENNESSEE STATE UNIVERSITY October Budget – Fiscal Year 2009-10 Expenditures By Function



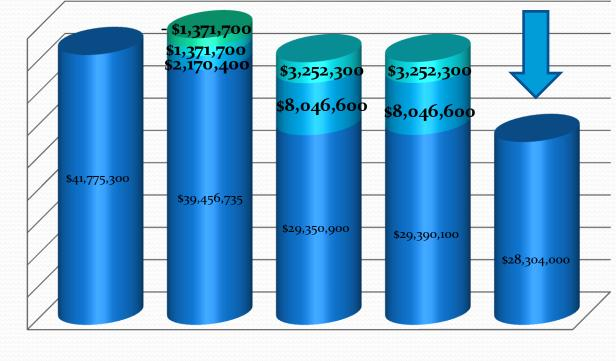
TENNESSEE STATE UNIVERSITY October Budget – Fiscal Year 2009-10 Expenditures By Category



# **Budget Management**

- Increasing revenue
  - Enrollment (including RODP) \$6000/IS student
  - Summer school
  - Increasing retention
  - Performance Funding
  - Grants, fundraising
- Decreasing expenditure
  - Personnel
  - Operating
  - Other

#### Impact of State Budget on TSU

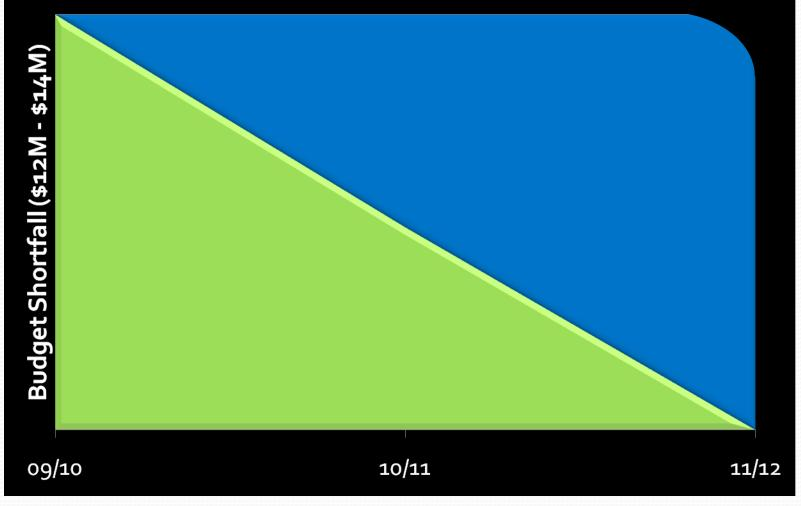


2007-08 2008-09 2009-10 2010-11 2011-12 State Stimulus MOE

\$45,000,000 \$40,000,000 \$35,000,000 \$30,000,000 \$25,000,000 \$15,000,000 \$10,000,000 \$5,000,000

\$-

## **Budget Shortfall**



## **Budget Reduction Ideas**

- 1361 Budget Reduction Ideas collected at Spring Institute
- Reductions largest unduplicated numbers of ideas
  - Personnel significant duplication (68% of Reduction Ideas)
- Revenue Generation smallest portion
  - About 1/4 ideas were divided between four categories
- Re-Organization 84% of Re-organization ideas for Academic/Curriculum, Business and Finance, and Enrollment
- Investment dominated by ideas related to Business and Finance

## Academic and Curriculum Ideas

- Refers to various colleges and educational programs that TSU has to offer.
- Importance of faculty and student relationships is vital to success of TSU.
- Academic environment must meet needs of those who are enrolled at TSU, and education provided by the professors should be taught in the spirit of excellence.
- Examples of academic & curriculum
  - Increase class size (minimum 20-25 students) for a day class
  - Restructure programs, administrators, and colleges

### **Business and Finance Ideas**

- Refers to the management of Tennessee State University's finances.
- TSU's ability to make investments and generate revenue for the institution.
- Examples
  - Sell property.
  - TSU needs to "Go Green" in all aspects (energy efficient lights).

### **Personnel Ideas**

- Involves those who are employed by the university.
- All personnel should positively benefit the university, and shouldn't hinder the progression of forward movement.
- Examples
  - Decrease the number of vice presidents.
  - Hire those with master degrees.

# Marketing Ideas

- Management process that identifies, anticipates and satisfies customer.
- The university has to examine various market strategies that will help move the institution towards their goals satisfying various consumers.
- Examples
  - Fundraising for scholarships.
  - Identify what the university does best, and then sell it to investors.

## **Athletics Ideas**

- Involves the various sports programs funded by Tennessee State University.
- The athletic program should bring revenue to university.
- Examples
  - Upgrade the TSU stadium in order to host games at the university instead of LP field.
  - We should play in a different conference so we can play more HBCUs and regain our old audience.

## **Enrollment Management Ideas**

- Focuses on methods to affectively execute the enrollment of new students into the university.
- This task should be completed in a timely and efficient manner for both faculty and students.
- Examples
  - Improve web presence at TSU to recruit and retain students; site should highlight TSU strengths and how students can achieve productive careers with TSU majors.
  - Extend admissions deadline.

## **Performance Funding**

- Tennessee Higher Education Commission (THEC) funding program
  - financially rewards exemplary institutional performance on selected measures of effectiveness
  - public colleges and universities can receive up to 5.45% above their annual formula generated appropriations
- TSU earned 78 of 100 points in 2008/09 (down from 84 in 2007/08)
- Each point worth about \$25,000

Std	Description	Max	07/08	08/09
1.A	Student Learning – General Education	15	12	13
1.B	Student learning- Major Field Assessment	10	9	9
1.C.1	Accreditation – Academic Programs	5	5	5
1.C.2	Undergraduate Program Review	5	5	5
1.C.3	Graduate Program Review	5	4	4
2.A	National Survey Student Engagement	10	10	8
3.A	Retention	5	4	2
3.B	Persistence to Graduation	5	3	3
3.C	Student Persistence Planning Initiative	5	5	5
4.A	Institutional Strategic Planning	5	5	5
4.B	State Strategic Planning	10	7	5
4.C	Articulation and Transfer	5	3	3
5.A	Assessment Pilot	5	5	5
5.B	Assessment Implementation	10	7	7
	TOTAL	100	84	78

# **Performance Funding**

Standard	Points	Explanation
1.A. Student Learning - General Education	13/15	Mean score on MAPPS below national average.
1.B. Student Learning - Major Field Assessment	9/10	Average credentialing exam scores low
2.A. National Survey of Student Engagement	8/10	Lower than national mean on "supportive campus environment" (good scores on academic experience)
3.A. Retention	2/5	Low rate of AA return to TSU or other public inst.
3.B. Persistence to Graduation	3/5	Low graduation rate
4.B. State Strategic Planning	5/10	Did not meet goals in non- traditional enrollment, research productivity from external resources, Endowment for Academic Excellence.
4.C. Articulation and Transfer	3/5	Did not meet goals to increase non-traditional enrollment and retention.
5.B. Assessment Implementation	7/10	Assessment implementation.

#### 1961 Band



## **Carnegie Community Engagement Classification**

 Defines community engagement as "the collaboration between institutions of higher education and their larger communities (local, regional/state, national, global) for the mutually beneficial exchange of knowledge and resources in a context of partnership and reciprocity."

#### TSU's Commitment to Community Engagement

- TSU Mission Statement
- Academic Master Plan
- TSU Strategic Plan
- Make student learning more relevant to real world issues
- Improve TSU's image in the Nashville community
- Inspire civic responsibility in students, faculty, staff
- Increase retention by providing quality educational experiences
- Recognize areas of strength in our long history of service

#### Carnegie Self-Study Process February – September 2010

- Opportunity to post challenging question such as
  - Is TSU an institution that authentically focuses on community engagement?
  - How do we work with our communities in ways that provide rich learning experiences for our students while providing genuine service to the community?
  - What is the evidence, structurally, systemically, and programmatically to support this?"

# Value of Self-Study

- Earn Carnegie Classification
- Result in
  - greater awareness of engagement activities, both internally and externally,
  - comprehensive system for tracking those activities, policy revisions to better support engagement, and
  - improvement of the quality and efficiency of our working relationships with communities across the region and world.

#### **Community Engagement Workshops** Tennessee State University

- January22
- Patty Clayton, Ph.D.
  - Senior Scholar with the Center for Service and Learning at Indiana University Purdue University Indianapolis (IUPUI)
  - Visiting Fellow with the New England Resource Center for higher Education (NERCHE)
- Register by calling or emailing Tammy Taylor at 963.5383 or ttaylor@tnstate.edu
  - 9 10:30 AM President's Cabinet
  - 11 12:30 Deans, Directors, Department Heads
  - 2 4 PM <u>Developing Quality Service-Learning Courses</u> for New and Experienced Faculty

#### **Community Engagement Workshops** Lipscomb University

- January 20-21
- Patti Clayton, Ph.D.
  - Senior Scholar with the Center for Service and Learning at Indiana University Purdue University Indianapolis (IUPUI)
  - Visiting Fellow with the New England Resource Center for higher Education (NERCHE)
- Register to attend any of the following workshops at Lipscomb University

https://secure.lipscomb.edu/drawform.asp?SID=183&Form=958

- Indicate in the pull down window you are a TSU faculty member
  - Reflection January 20<sup>th</sup>, 2:30pm-4:30pm
  - Developing and Maintaining Sustainable Community Partnerships -Thursday January 21<sup>st</sup> - 12:00pm-2:00pm
  - Engaged Scholarship Thursday January 21<sup>st</sup> 2:30pm-4:30pm

#### First TSU Faculty 1912



#### Go Forth and Do Good Work